SUPPORTING YOUR STUDENT THROUGH ACADEMIC PLANNING AND COURSE REGISTRATION

TULANE FAMILY WEBINAR NOVEMBER 1, 2023

PRESENTER



Heather Cooper

Associate Director of Student Engagement College Advising

hcooper2@tulane.edu



PARENT SUPPORT IN REGISTRATION

After tonight, you will know:

- Our Advising Model
- Advisor role in registration
- Student role in registration
- Understand when students register
- What technology students will engage during registration
- · How to support students before, during, and after registration
- What resources are available to students



ADVISING MODEL

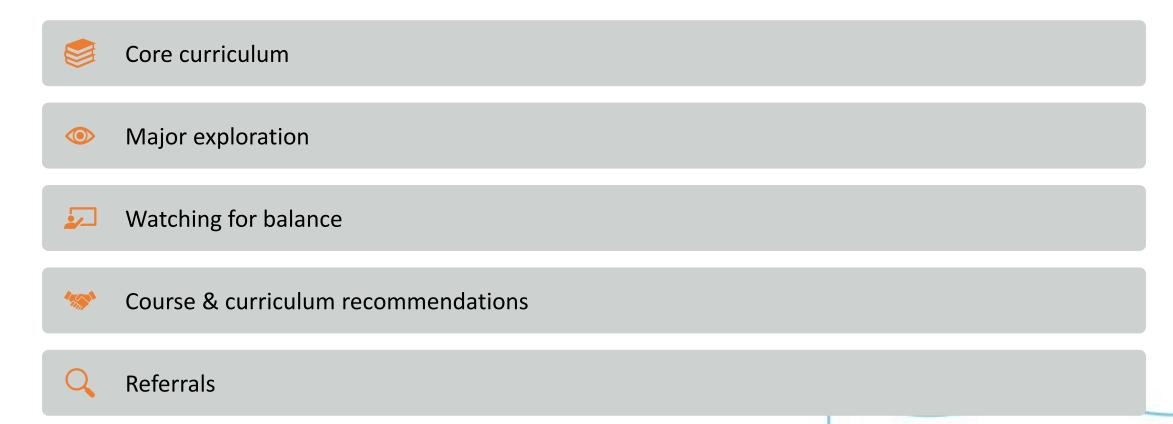
Multi-Team Approach to Advising Support

- First Year Advising Team
- Core Advising Team
- Major Advisor
- Pre-Professional Advising
- Fellowship Advising
- Career Advisor and Educator
- Success Coach
- Peer Advisors & Mentors
- Tutors





ADVISOR ROLE IN REGISTRATION



REGISTRAR TIME TICKET

Group	Date	Max. Earned Credits	Min. Earned Credits
Spring Scholars	10/23/23		
School of Medicine	11/6/23		
School of Social Work	11/6/23		
Athletes	11/6/23		
School of Law - 3L, LLM, LD	11/28/2023		
School of Law - 2L, LS, SL	11/29/2023		
Graduate Students	11/6/23	999.999	32
	11/7/23	31.999	0
Undergrad Students	11/8/23	999.999	100.5
	11/9/23	100.499	81
	11/10/23	80.999	64
	11/13/23	63.999	42
	11/14/23	41.999	27
	11/15/23	26.999	1
	11/16/23	0	0
	11/17/23	0	0
Newly Admitted NTC Students	6/1/24		

QUICK FACTS

- Based on number of earned credits
 - Does not include AP OR IB
- Cannot be altered
- Time ticket does not close until week 2 of next semester!



WHERE TO FIND SCHEDULE OF CLASSES & DEGREE AUDIT



Service Wave Handshake

TULearn (Bridge)

Concur Student Leaten Le

Student Laptop Loaner Program

Decords

Schedule of Classes
Register (Agg/Urop)

NTC Undergraduate ONLY Summer Add Drop 0

Your registration time-ticket for 2024 Spring will start on 11/16/2023 at 04:00 PM Central Time. Your registration time-ticket for 2024 Summer will start on 11/16/2023 at 04:00 PM Central Time.

Degree Works Audit

Academic Advisor: Jose Rodriguez

Major Advisor(s): Sarah St Pierre

Degree: Bachelor Science Management



Current Account Balance: \$-581.94

View Online Account

· Account Activity & eRills

Request a Refund

Request a refund if you received financial aid

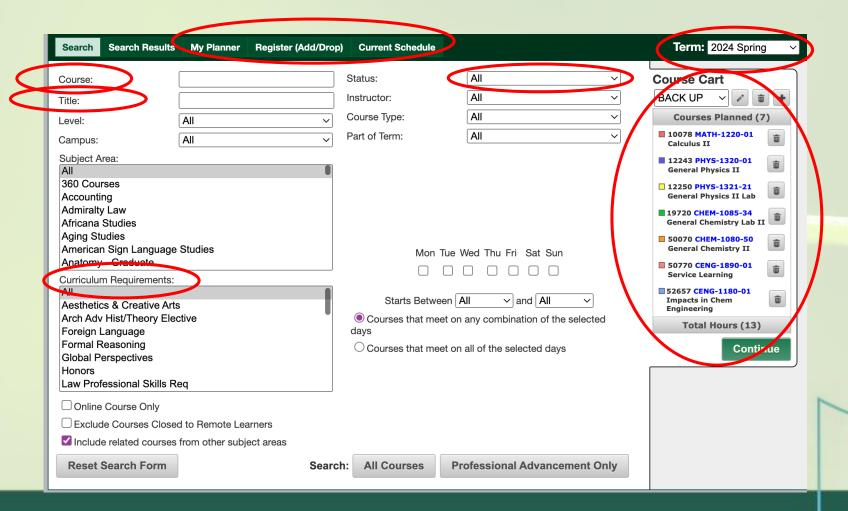
Paper Statement Preference

Tulane University mails paper statements only to

- ✓ Gibson online
- ✓ Select "Student" tab
- ✓ Schedule of Classes is located on lefthand side
- ✓ Degree Audit is located under your Academic Advisors name



BREAKING DOWN THE SCHEDULE OF CLASSES

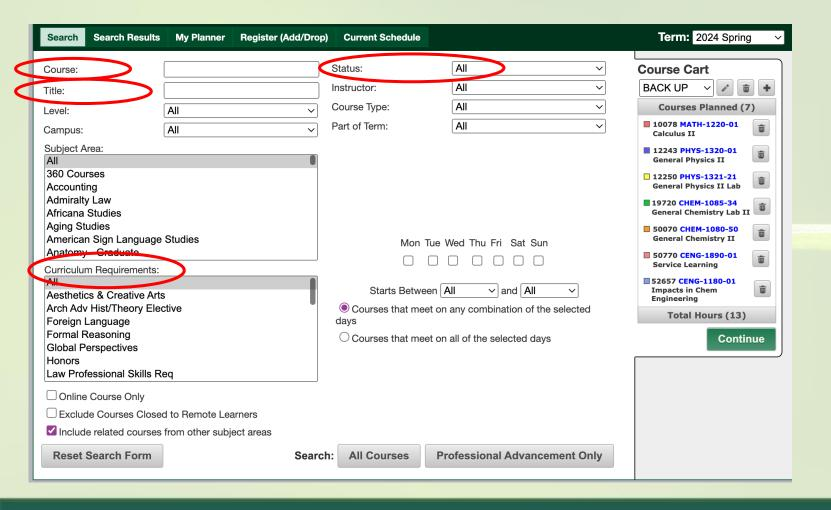


QUICK NOTE

 There will be a banner in the schedule of classes that displays YOUR registration time



IMPORTANT TERMINOLOGY



Course: the course code

- CHFM 1080
- MATH 1210
- SISE 2010

Title: name of the class

- General Chemistry I
- Calculus I
- Social Innovation and Social Entrepreneurship

Curriculum Requirements

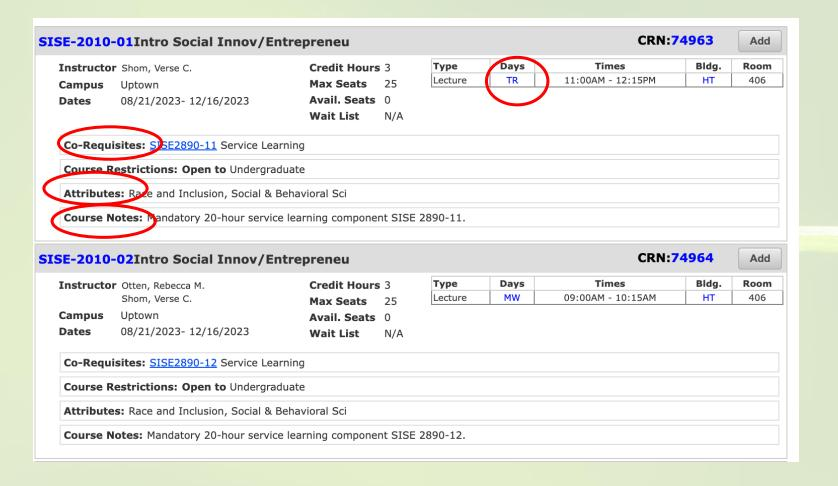
 Directly lines up with Degree audit (more on that later)

Status

 Change to "open" to see only classes that have seats available

Tulane

UNDERSTANDING THE COURSE DESCRIPTION



Co-requisite

- Must be registered with
 - e.g. labs, discussions, service learning
- Click on the hyperlink to go directly to class

Attributes

 Represents what core curriculum will be satisfied through class (may not always meet all listed)

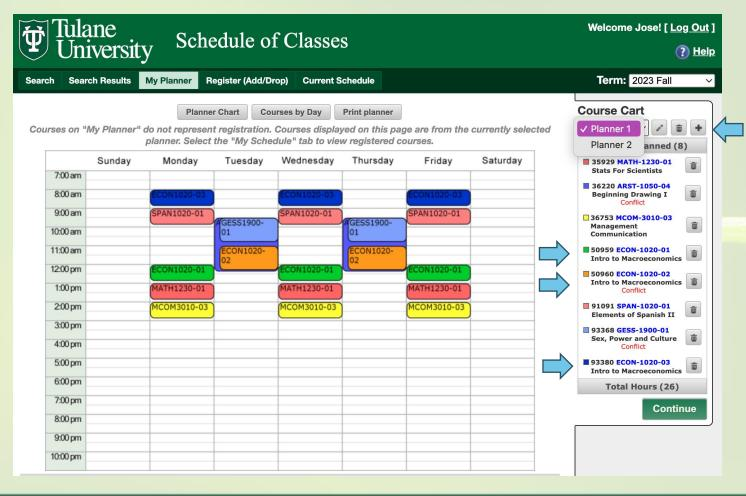
Course Notes

- May have important message about course
 - Co-requisites, Prerequisites
 - Register for course in department

Days

- MW Monday/Wednesday
- TR Tuesday/Thursday
- T Tuesday
- R Thursday
- F Friday

MAKING MOCK PLANNERS



Adding planners

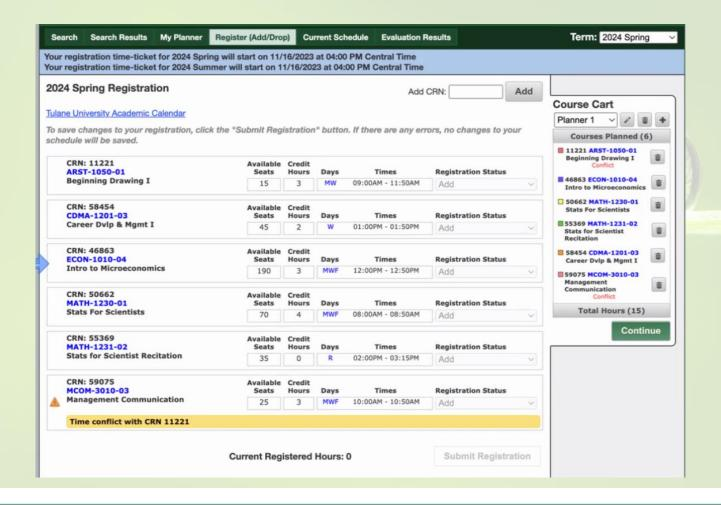
- Select the "+" button at the top of course cart
- Feel free to rename them to match your goals

Adding multiple sections

- Some classes may be crucial to your major, plan your schedule around multiple times
- Make a backup to your backup planner
- Your planner will tell you where conflicts exists



FINAL STEP - SUBMIT REGISTRATION



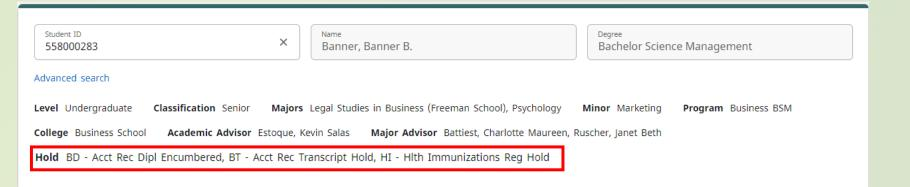
Submit registration

- Cannot submit registration when yellow error messages are present
- Check current schedule tab for accuarcy

Registration Status

- Add
- Remove
- Waitlist

WHAT MAY STOP REGISTRATION: HOLDS



Who To Contact Regarding Holds

- Student Health Center holds (immunizations@tulane.edu)
- Accounts Receivable holds (acctrec@tulane.edu)
- Student Athlete Holds (email athletic advisor)



REMINDERS



Enroll in 12+ credits to be considered full-time



Allowed 17 credits max until 11/20, then 19 credits



Connect with advising for feedback on your schedule



HOW TO SUPPORT YOUR STUDENT

- Help your student reflect on what classes they will enjoy and what they will excel in.
- Have conversations with your student about academic plans that may require additional time or expense.
 (e.g. summer school ideas, study abroad, etc.)
- Refer them to the Advising website or advisor email links to schedule an appointment
- Refer them to Advisor of the Day or Drop-In Advising for urgent and quick questions.
- Remind your students to be patient and flexible. Help your student manage their expectations and encourage them to seek help from advisors when they feel stuck



CONNECT WITH ADVISING

First Year Team Events:

- Registration Round Up
- First Year Webinars
- Midnight Advising
- Drop In Advising

Assigned advisor opportunities:

- Office Hours, varies
- 1-1 Appointments
- **Email Questions**
- Check in after registration





Drop In Any Tuesday | 4-6pm



11 ane • https://advising.tulane.edu/connect

ADVISING DURING REGISTRATION

Drop-in at Mussafer Hall, Nov 6-17

- Peer Advising, 9-5
- All Team Advising, 9-4:30

Drop-In at the Hub Garage, Nov 13-17

• First Year Team, 9-4:30

Virtual Advisor of the Day

• All Team Advising, 9-4:30



ACADEMIC CALENDAR DATES

- 11/20-26 Thanksgiving holiday
- 11/27 Classes resume
- 12/8 Last day of classes
- 12/9-12/10 Study period
- 12/11-12/16 Exam period
- 12/20 Grades due for all students

Tulane

OTHER HELPING PROFESSIONALS ON CAMPUS

Academic Learning & Tutoring Center

- Peer Tutoring
- Writing Center
- Supplemental Instruction

Success Coaching

- Task Management
- Work/Life Balance
- Executive Functioning

Case Management

- Victim Support
- Complex non-academic issues

Counseling

- Primary concern: Mental Health
- High anxiety, stress, traumatic event

Professor Office Hours

- Write out questions
- Understand how they are grading
- Understand material
- Avoid asking only about grade

Career for Big Picture Decisions

- Pre-Professional Advisors
- Career Coaches

Peer Support

- Academic Peer Advisors
- Peer Career Advisors
- Peer Success Leaders
- Waveleaders & Tide Mentors